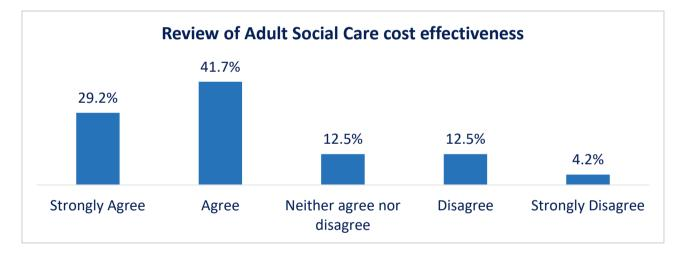
Appendix 2: Budget Consultation

Note: Individual numbers may not add up to a total of 100.0% due the rounding of numbers to one decimal place.

Question 1: Review of Adult Social Care cost effectiveness

24 people responded to 'Review of Adult Social Care cost effectiveness'. 70.8% Supported the proposal and 16.7% Opposed it. 12.5% stated that they neither agreed or disagreed.

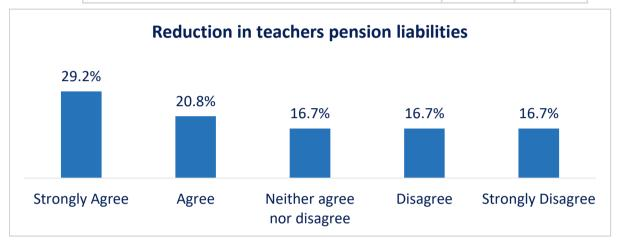
Review of Adult Social Care cost effectiveness	Total	%
Strongly Agree	7	29.2%
Agree	10	41.7%
Neither agree nor disagree	3	12.5%
Disagree	3	12.5%
Strongly Disagree	1	4.2%
Total	24	100.0%



Question 2: Reduction in teachers pension liabilities

24 people responded to 'Reduction in teachers pension liabilities'. 50.0% Supported the proposal and 33.3% Opposed it. 16.7% stated that they neither agreed or disagreed.

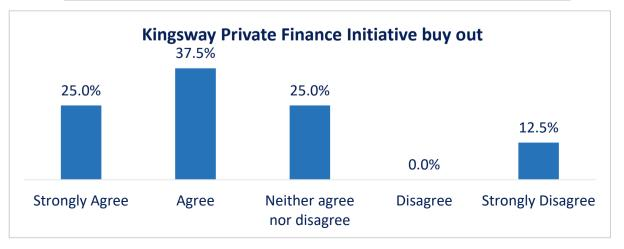
Reduction in teachers pension liabilities	Total	%
Strongly Agree	7	29.2%
Agree	5	20.8%
Neither agree nor disagree	4	16.7%
Disagree	4	16.7%
Strongly Disagree	4	16.7%
Total	24	100.0%



Question 3: Kingsway Private Finance Initiative buy out

24 people responded to 'Kingsway Private Finance Initiative buy out'. 62.5% Supported the proposal and 12.5% Opposed it. 25.0% stated that they neither agreed or disagreed.

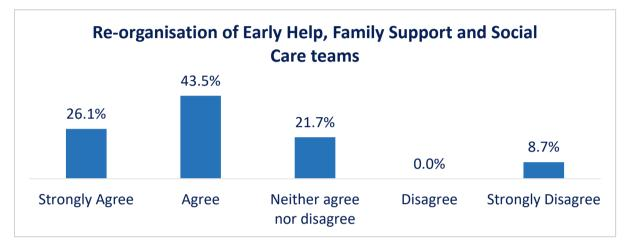
Kingsway Private Finance Initiative buy out	Total	%
Strongly Agree	6	25.0%
Agree	9	37.5%
Neither agree nor disagree	6	25.0%
Disagree	0	0.0%
Strongly Disagree	3	12.5%
Total	24	100.0%



Question 4: Re-organisation of Early Help, Family Support and Social Care teams

23 people responded to 'Re-organisation of Early Help, Family Support and Social Care teams'. 69.6% Supported the proposal and 8.7% Opposed it. 21.7% stated that they neither agreed or

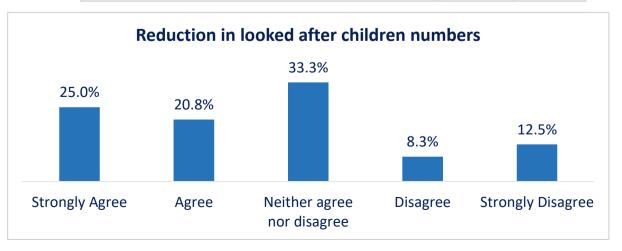
Re-organisation of Early Help, Family Support and Soc	Total	%
Strongly Agree	6	26.1%
Agree	10	43.5%
Neither agree nor disagree	5	21.7%
Disagree	0	0.0%
Strongly Disagree	2	8.7%
Total	23	100.0%



Question 5: Reduction in looked after children numbers

24 people responded to 'Reduction in looked after children numbers'. 45.8% Supported the proposal and 20.8% Opposed it. 33.3% stated that they neither agreed or disagreed.

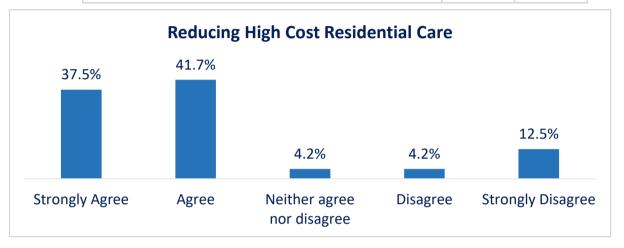
Reduction in looked after children numbers	Total	%
Strongly Agree	6	25.0%
Agree	5	20.8%
Neither agree nor disagree	8	33.3%
Disagree	2	8.3%
Strongly Disagree	3	12.5%
Total	24	100.0%



Question 6: Reducing High Cost Residential Care

24 people responded to 'Reducing High Cost Residential Care'. 79.2% Supported the proposal and 16.7% Opposed it. 4.2% stated that they neither agreed or disagreed.

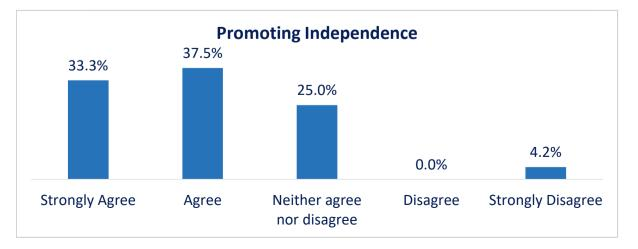
Reducing High Cost Residential Care	Total	%
Strongly Agree	9	37.5%
Agree	10	41.7%
Neither agree nor disagree	1	4.2%
Disagree	1	4.2%
Strongly Disagree	3	12.5%
Total	24	100.0%



Question 7: Promoting Independence

24 people responded to 'Promoting Independence'. 70.8% Supported the proposal and 4.2% Opposed it. 25.0% stated that they neither agreed or disagreed.

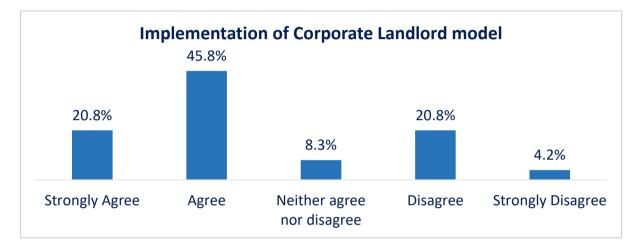
Promoting Independence	Total	%
Strongly Agree	8	33.3%
Agree	9	37.5%
Neither agree nor disagree	6	25.0%
Disagree	0	0.0%
Strongly Disagree	1	4.2%
Total	24	100.0%



Question 8: Implementation of Corporate Landlord model

24 people responded to 'Implementation of Corporate Landlord model'. 66.7% Supported the proposal and 25.0% Opposed it. 8.3% stated that they neither agreed or disagreed.

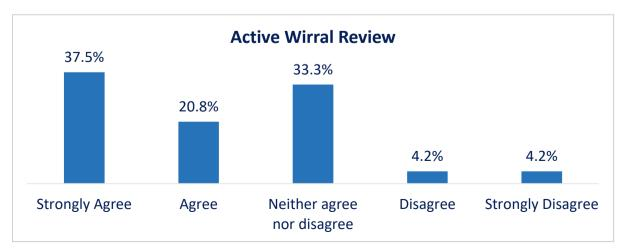
Implementation of Corporate Landlord model	Total	%
Strongly Agree	5	20.8%
Agree	11	45.8%
Neither agree nor disagree	2	8.3%
Disagree	5	20.8%
Strongly Disagree	1	4.2%
Total	24	100.0%



Question 9: Active Wirral Review

24 people responded to 'Active Wirral Review'. 58.3% Supported the proposal and 8.3% Opposed it. 33.3% stated that they neither agreed or disagreed.

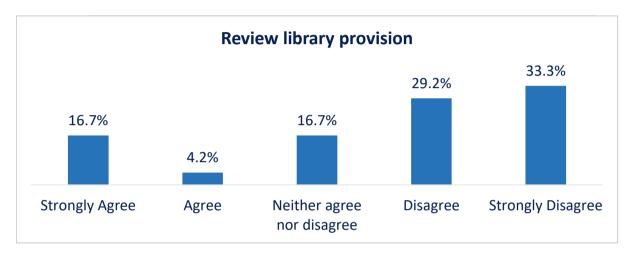
Active Wirral Review	Total	%
Strongly Agree	9	37.5%
Agree	5	20.8%
Neither agree nor disagree	8	33.3%
Disagree	1	4.2%
Strongly Disagree	1	4.2%
Total	24	100.0%



Question 10: Review library provision

24 people responded to 'Review library provision'. 62.5% Opposed the proposal and 20.8% Supported it. 16.7% stated that they neither agreed or disagreed.

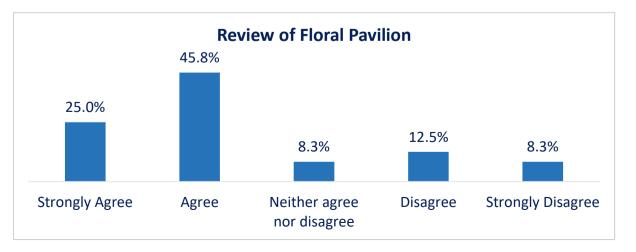
Review library provision	Total	%
Strongly Agree	4	16.7%
Agree	1	4.2%
Neither agree nor disagree	4	16.7%
Disagree	7	29.2%
Strongly Disagree	8	33.3%
Total	24	100.0%



Question 11: Review of Floral Pavilion

24 people responded to 'Review of Floral Pavilion'. 70.8% Supported the proposal and 20.8% Opposed it. 8.3% stated that they neither agreed or disagreed.

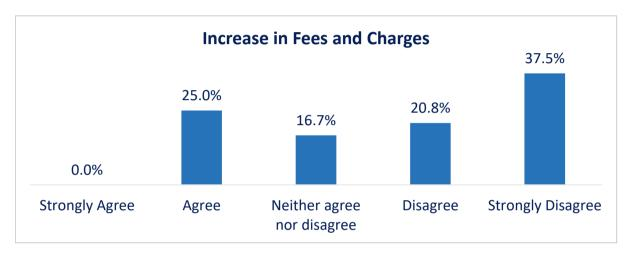
Review of Floral Pavilion	Total	%
Strongly Agree	6	25.0%
Agree	11	45.8%
Neither agree nor disagree	2	8.3%
Disagree	3	12.5%
Strongly Disagree	2	8.3%
Total	24	100.0%



Question 12: Increase in Fees and Charges

24 people responded to 'Increase in Fees and Charges'. 58.3% Opposed the proposal and 25.0% Supported it. 16.7% stated that they neither agreed or disagreed.

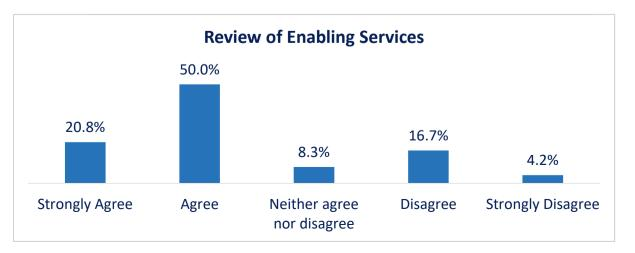
Increase in Fees and Charges	Total	%
Strongly Agree	0	0.0%
Agree	6	25.0%
Neither agree nor disagree	4	16.7%
Disagree	5	20.8%
Strongly Disagree	9	37.5%
Total	24	100.0%



Question 13: Review of Enabling Services

24 people responded to 'Review of Enabling Services'. 70.8% Supported the proposal and 20.8% Opposed it. 8.3% stated that they neither agreed or disagreed.

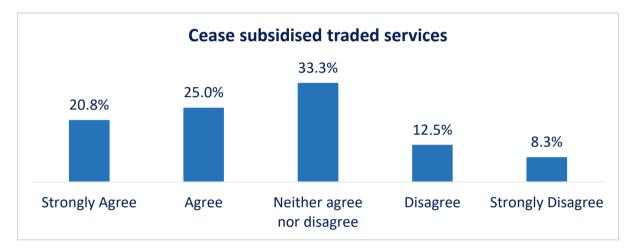
Review of Enabling Services	Total	%
Strongly Agree	5	20.8%
Agree	12	50.0%
Neither agree nor disagree	2	8.3%
Disagree	4	16.7%
Strongly Disagree	1	4.2%
Total	24	100.0%



Question 14: Cease subsidised traded services

24 people responded to 'Cease subsidised traded services'. 45.8% Supported the proposal and 20.8% Opposed it. 33.3% stated that they neither agreed or disagreed.

Cease subsidised traded services	Total	%
Strongly Agree	5	20.8%
Agree	6	25.0%
Neither agree nor disagree	8	33.3%
Disagree	3	12.5%
Strongly Disagree	2	8.3%
Total	24	100.0%



Question 15: Increase Council Tax

24 people responded to 'Increase Council Tax'. 41.7% Opposed the proposal and 33.3% Supported it. 25.0% stated that they neither agreed or disagreed.

Increase Council Tax	Total	%
Strongly Agree	0	0.0%
Agree	8	33.3%
Neither agree nor disagree	6	25.0%
Disagree	1	4.2%
Strongly Disagree	9	37.5%
Total	24	100.0%

